

## [ CiRA-j-1174 ] Morphology of iPSC colonies

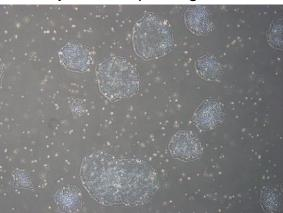
CiRA-j-1174-A: passage-3



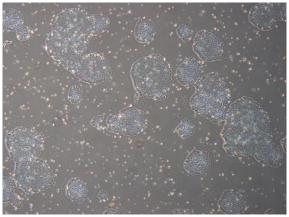
CiRA-j-1174-C: passage-3



CiRA-j-1174-E: passage-3



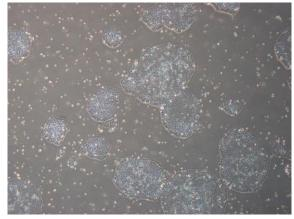
CiRA-j-1174-B: passage-3



CiRA-j-1174-D: passage-3



CiRA-j-1174-F: passage-3



( All images were captured at 4x magnification )



This project was supported by AMED, Japan Agency for Medical Research as a research program of "Fundamental research of promote establishment of disease-specific iPS cells".

Copyright © 2019 Centre for iPS Cell Research and Application, Kyoto University. All rights reserved